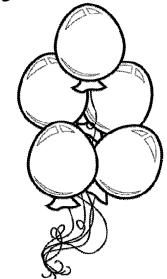
DIVISIONAL PUBLIC SCHOOL & COLLEGE SAHIWAL (SUB CAMPUS CHICHAWATNI)







Name: _____


Class: KG

Section: _____

Student I.D:_____







Dear Parents,


The long awaited summer vacation is here. Time to relax be productive and to get ahead. As important as it is to rest and enjoy, it is also important to continue to learn. Keep a balance between work and play and allow your kids to grow in the process.


Keep reminding your child to write neat with sharped pencil and on the lines. Let the child to do his/her work by his/her own hands. Originality of the task will be appreciated rather than the perfection. It will surely enhance your child's learning process.


Dear Students,


- ✓ Take a bath daily.
- ✓ Brush your teeth twice a day.
- ✓ Clip your nails every Friday.

Relax, Enjoy have loads of fun and come back refreshed. *Thank you ©*













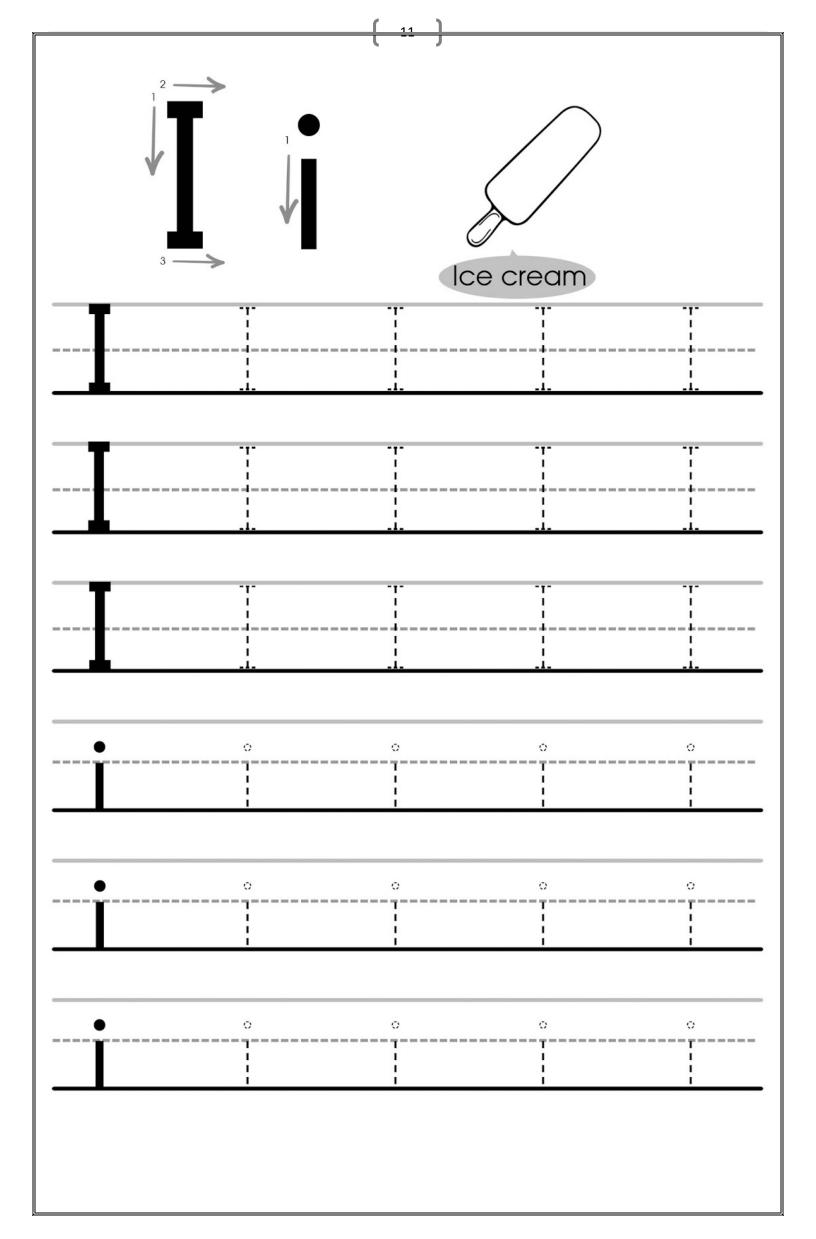
Dog




















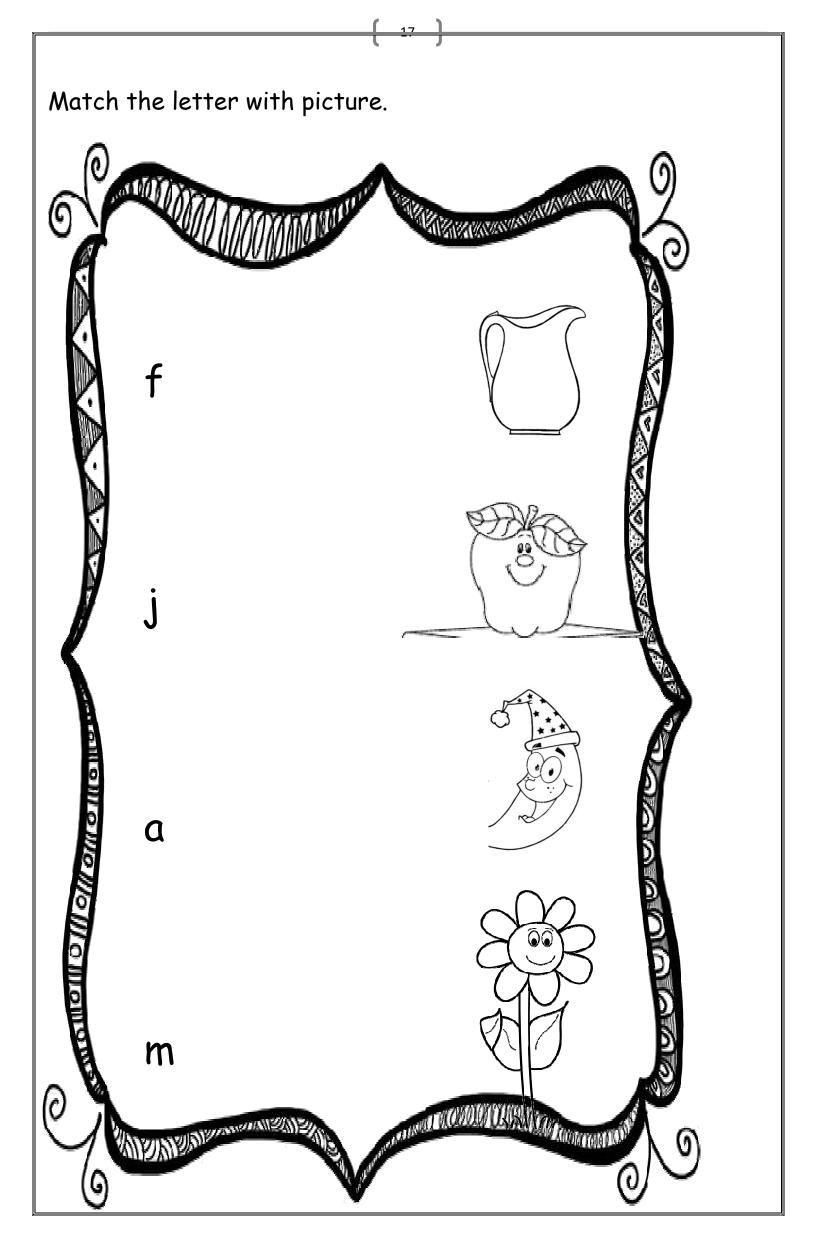




b	†	0	j	k
f	У	q	r	×
q	1	Z	W	a
r	u	S	m	h
S	i	p	У	d

Find and circle the beginning sound of the given picture.






Write the missing letters.

a cef

g [__] i j [__] l m

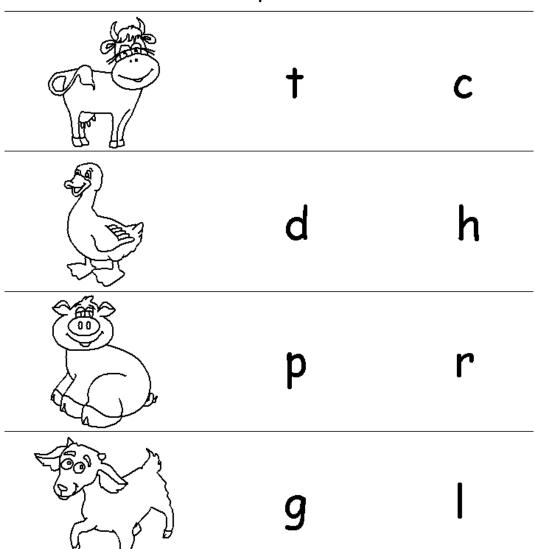
Write first letter of the picture.



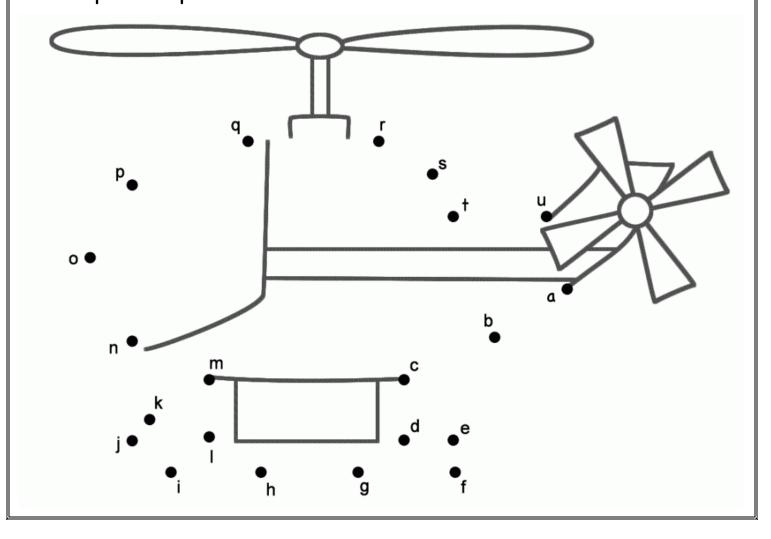
Match the Alphabets with the object with the same starting Alphabet

N K M


№: Circle the letter that each picture start with.




Alphabet puzzle.




1. Write the beginning sound of the pictures.








One



	(((- (- (- (- (- (- (-	((***(******)	
		37	

Two




2	2	2	2	2	2
2	2	2	2	2	2
2	2	2	2	2	2
2	2	2	2	2	2
2	2	2	2	2	2

Three




3	(Y)	(Y)	(Y)	(Y)	3
(C)	(Y)	3	(Y)	3	(A)
3	(7)	3	(7)	(C)	(Y)
3	(7)	3	9	\sim	(C)
3	(7)	3	3	3	3

Four




	***	4	<i>i</i> +	<u> </u>	4
		4	4	1	4
4	4	4	4	<u> </u>	4
	4	4	4	L ‡	4
	1	<u>L</u>	<u>i</u>	Ĺ	4

5 Five




5	G	5	5	5	5
5	5	5	5	5	5
5	5	5	5	5	5
5	5	5	5	0.0	5
5	5	5	5	5	6

Six




6	6	6	6	6	6
6	6	6	6	6	6
6	6	6	6	6	6
6	6	6	6	6	6
6	6	()	6	6	6


Seven





7	7	7	7	7	7
7	7	7	7		
7	7	7	7	7	7
7	7	7	7	7	7
7	7	7	7	7	7

Eight










	8	8	8	0	<u></u>
8	\odot	9	8	8	
8	\sim	8	00	8	8
8	8	8	8	8	(X)
8	8	8	8	8	8

Nine

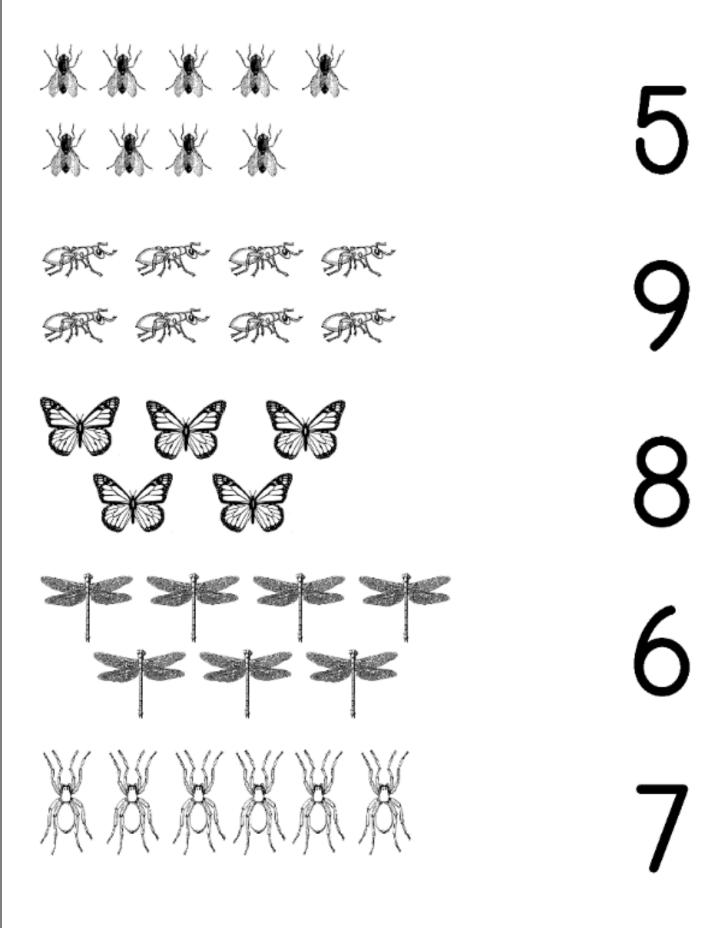


9	9	9	9	9	9
9	9	9	9	9	9
9	9	9	9	9	9
9	9	9	9	9	9
9	9	9	9	9	9

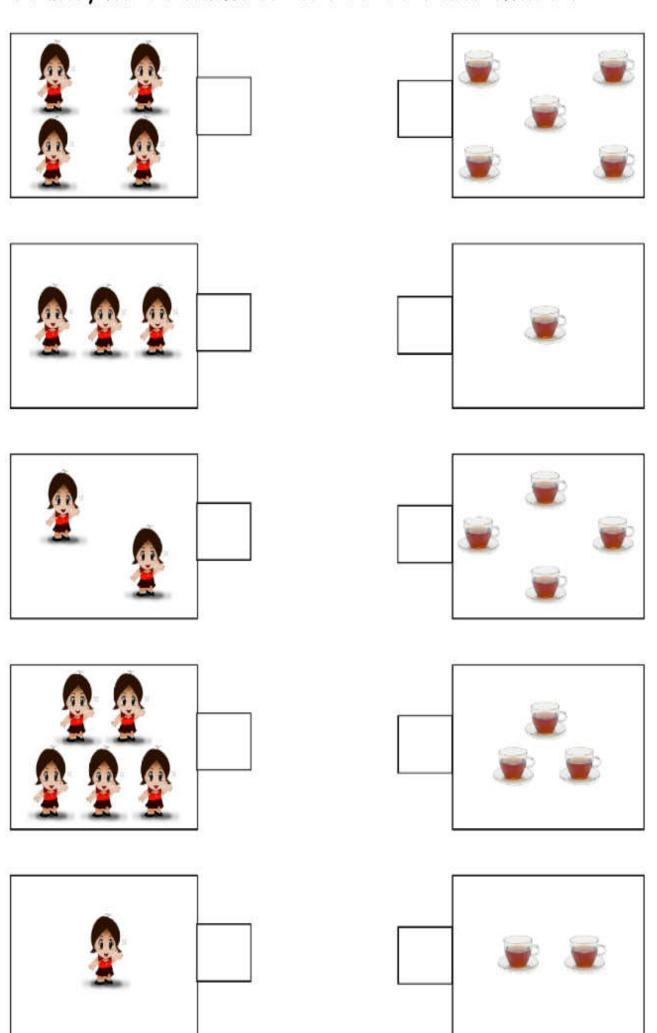
10 9999 Ten 9999

10		10	10		10
10	10	10	0		10
10	10	10	10	10	10
10	10	10	10	10	10
10			10		10

Count and match.



Count, write number in the box and match



Write the missing numbers (I-10)

2 | 5 | 7 |

1 3 5 7

1 2 5 7


4 7 9

3 | 5 | 8 |

Write the missing numbers.



Trace and Color the Picture - Identify the Shapes



(27)

Write the Number that Comes Before

____ 9

____ 8

____ 5

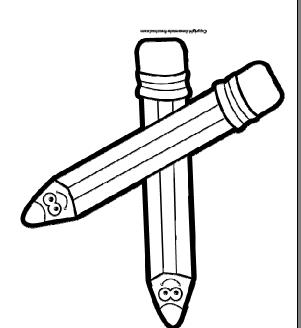
____ 3

____ 2

____ 4

____ 7

____ 6



Write the Number that Comes After

8

4 _____

2 _____

7 _____

9 —

3 _____


5 _____

6 —


Ordering the numbers (I-10)




Write the numbers above in the correct order (from smallest to largest)

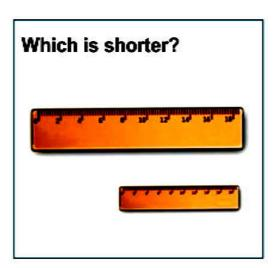


Backward Counting.





Look at the pictures in the boxes. Answer the questions by circling the correct picture.

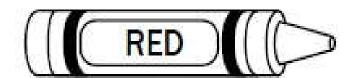





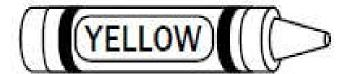
Colour the crayons as mentioned.

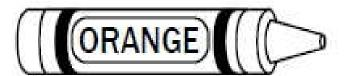








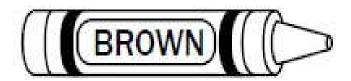







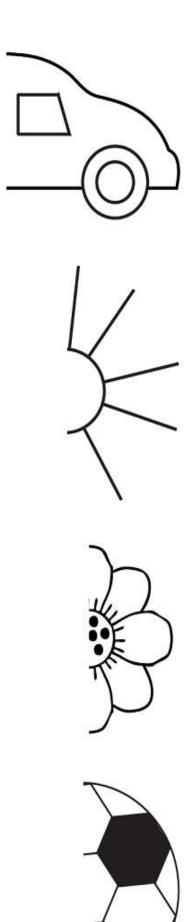






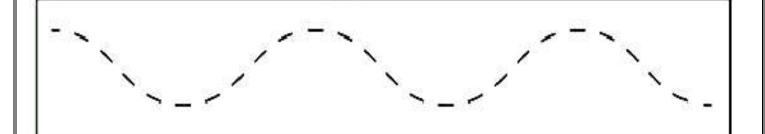
Draw a line to connect each picture with its other half.





Tracing Lines


Name:



```\

(12)

Join the dots in correct order and color the picture





Art Project

## Howtomakea windchamp:-

#### **Materials required:**

- > Empty coke can
- > Thread
- Keys, Nuts, Bolts (sound producing objects

Step 1

 Decorate the can with paint or any type of sheet.

Step 2

• Cut 6 pieces of equal size of thread.

Step 3

 Attach Keys, nuts, bolts to one side of every thread.

Step 4

• Join the other end of the thread to the can.

Step 5

 Make a loop on the other side of the can for hanging.

Your windchamp isready to hang @





## General Knowledge



#### **ISLAMIAT**

سوال نمبر 1: مشہور فرشتوں کے نام بتائیں۔

جواب حضرت عزرا<sup>ئيل</sup> ً

حضرت اسرافیل ٔ

حضرت جبرائيل ً

حضرت ميكائيل ً

سوال نمبر 2: دنیامیں کتنے نبی آئے؟

جواب: دنیامیں تقریباً ایک لاکھ چو بیس ہزار نبی آئے۔

سوال نمبر 3: مشہور الہامی کتابوں کے نام بتائیں۔

جواب: الله كي طرف سے جاركتابيں نازل ہوئيں۔

- قرآن پاک

- انجيل

- زبور

\_ تورات 🖚

سوال نمبر 4: مسلمان دن میں کتنی نمازیں پڑھتے ہیں؟

جواب: مسلمان دن میں پانچ نمازیں بڑھتے ہیں۔

#### Q.1: What is lake?

Ans: A body of water surrounding by land is called lake.

#### Q.2: What does the word "Pakistan" means?

Ans: The word Pakistan means "The Land Of Pure".

#### Q.3: Which are the neighbouring countries of Pakistan?

Ans: India, China, Iran, Afghanistan.


#### Q.4: Which are four directions?

Ans: East, West, North, South.

#### Q.1: What is an insect?

Ans: Insects are small creatures having six legs, two wings and Antennas.

#### Q.2: Name the homes of these animals.



#### Q.3: Name five internal body organs.

Ans: Brain, Heart, Lungs, Kidneys, Liver.

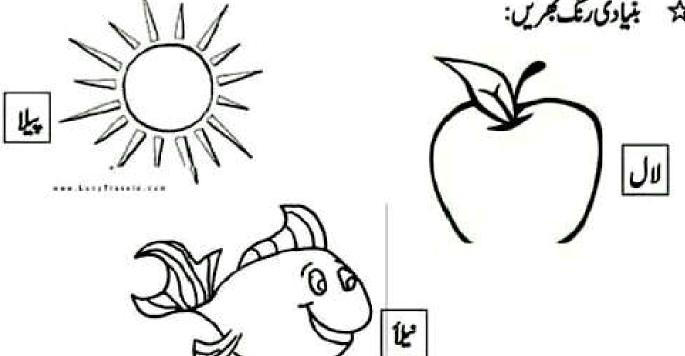
#### Q.4: How many kinds of plants are there? Name them.

Ans: Tree, Shrubs, Herbs.


| / // 0 | 1 |
|--------|---|
|        |   |

🖈 خالى جگەركرىن:

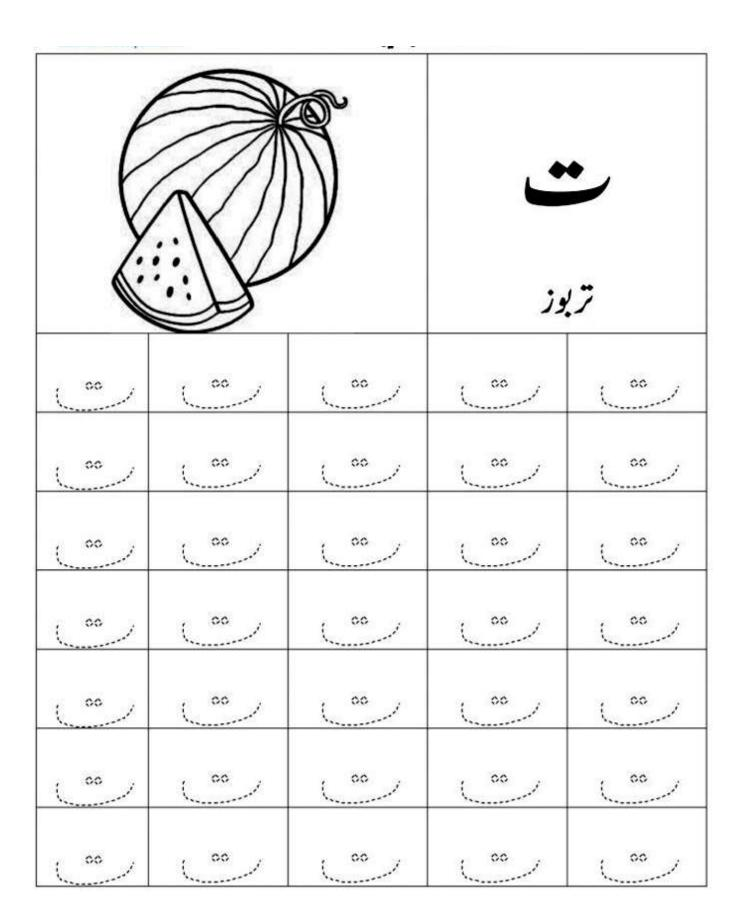
🖈 بنیادی رنگ مجرین:



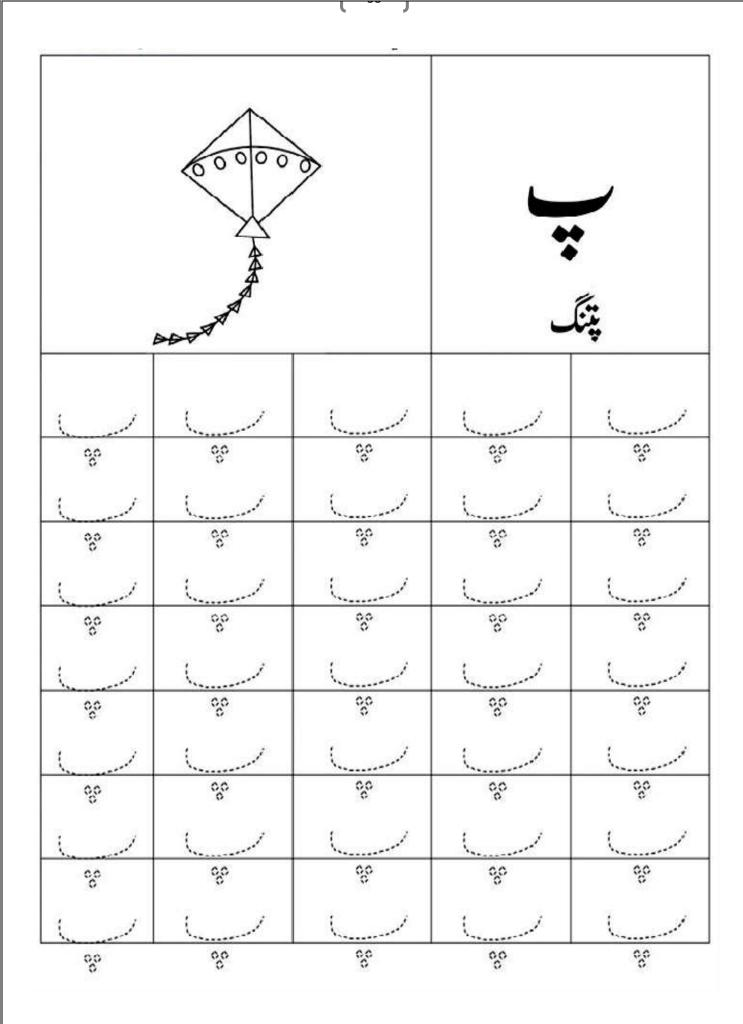
|   |                                         | ( ) |                |          |
|---|-----------------------------------------|-----|----------------|----------|
|   | 000000000000000000000000000000000000000 |     | <u>ح</u><br>از |          |
| 2 | 6                                       | 6   | (2)            | 6        |
| 2 | ()                                      | ()  | 6/             | 0        |
| 0 | (2)                                     | 2   | (y             | (2)      |
| 0 | 0                                       | 6   | 0              | 0        |
| 0 | 0                                       | 0   | (2)            | 0        |
| 0 | 0                                       | 0   | 6              | (2)      |
| 0 | ( )                                     |     | 6/             | <u> </u> |




|              |      |           |              | الم<br>الم |
|--------------|------|-----------|--------------|------------|
| مسلط         | L. b | المستطيعا | L. do        | L.b.       |
| (b)          | (b)  | Lb        | Lb           | (b)        |
| (b)          | (b)  | Lb.       | Lb           | ( b)       |
| (b)          | (b)  | (b)       | (b)          | ( b)       |
| Lb           | Lb.  | Lb        | (b)          | (b)        |
| ( <u>b</u> ) | ( b) | Lb        | Lb           | ( b)       |
| ( b)         | (b)  | Lb.       | ( <u>b</u> ) | (b)        |



[ [2 ]





|  |  | انگور |   |   |
|--|--|-------|---|---|
|  |  |       |   |   |
|  |  |       |   |   |
|  |  |       |   |   |
|  |  |       | į |   |
|  |  |       |   | į |
|  |  |       |   |   |
|  |  |       | ! |   |



| 58                                     |                                      |
|----------------------------------------|--------------------------------------|
| میراتعارف                              |                                      |
| خالی جگه پرکریں۔                       | $\stackrel{\wedge}{\Longrightarrow}$ |
| میرانام                                | *                                    |
| مينکا ہوں۔                             | ☆                                    |
| میں جماعتمیں ہوں۔                      | $\Rightarrow$                        |
| میںشوق سے پیتی/پنتیا ہوں۔              | ☆                                    |
| مجھےرنگ اچھالگتا ہے۔                   | ☆                                    |
| جملے کمل کریں۔ (خش، ہے، گانا، میں، لال | $\Rightarrow$                        |
| ي پري                                  | $\Rightarrow$                        |
| يە بوااز تى ہے۔                        | $\Rightarrow$                        |
| اس کارنگ                               | ☆                                    |
| یےگاتی ہے۔                             | ☆                                    |
| سباس سے                                | $\Rightarrow$                        |



موسم گرما کی چھٹیوں کا کام



### CHICHAWATNI CAMPUS

K-G

| <br>آئی۔ڈی نمبر: | <br>نام طالب علم: |
|------------------|-------------------|
| <br>سَيَشَن:     | <br>ولديت:        |